

Byne System[™] is our answer to the ever-growing need for flexible office solutions. This all-in-one system brings together the best aspects of four existing desks in the Herman Miller range, plus one new one, for maximum freedom in office planning and activities.





Byne System™

The modern workplace is in constant flux, shaped and reshaped by a set of ever-moving parts. There are shifting rules, regulations and safety needs, plus the changing needs of the people who work there. Our research has shown us it's key to invest in solutions that are adaptable. Essential for the modern workplace is furniture that can fit into existing floorplates and adapt to the day-to-day needs of the user.







Design Story

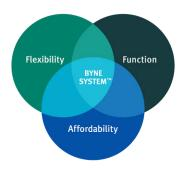
Byne System[™] is a flexible system designed to answer the growing need for customisation within our existing portfolio of desks. Integrating the finest features of four existing products, this work table demonstrates our commitment to constant iteration. By creating exceptional products, we set the foundations for people to do their best work.

In Byne System[™], we bring Imagine, Optimis, Layout and Arras[®] together behind the scenes. Teamed with a new style, Sylvain, it's a power-packed combination that lets us create new applications, expanding our portfolio of products that cater to the rapidly changing workplace market.

We created Byne System[™] to offer organisations freedom through choice. Byne System's[™] capacity for customisation – from the legs and worktop to materials, finishes and aesthetics – means it can readily support traditional office settings, open-plan collaborative spaces and semi-open workspaces.

Byne System[™] hits the sweet spot between flexibility, function and accessible pricing. It's ideal, therefore, for the modern organisation juggling ever-shifting workplace needs and short-term office leases. This five-in-one solution also enables work from anywhere: it's intuitive to use, and it seamlessly integrates current technology, while making space for future cabling needs.

In addition, Byne System[™] supports well-being at work. Alongside a desk chair that fosters good posture, this ergonomically designed desk is a vital component of the holistic workplace.



User-friendly, adaptable and accessible, Byne hits the sweet spot



Populate your toolbar with trays, storage, and more



Systems that Bring Freedom

One system with multiple looks, Byne System[™] merges four of our best-loved desks into one highly configurable workplace solution. Specify Byne with Imagine, Layout, Optimis or Arras[®], each known for their ability to bring flexibility, freedom and personality to the workspace. Mix and match Imagine's legs with the Arras[®] worktop, for example – or combine the Optimis legs with the Layout desk surface. Plus, we've introduced a new wooden leg style, Sylvain, giving you even more choice than ever.





Mix and match legs and finishes to suit your workplace needs



Configure Byne with screens and toolbars



Go screen-free for collaborative settings





Primed for Change

Here is a product that brings new meaning to the word 'agile'. Intentionally built for the rapidly changing workplace landscape, Byne System[™] is made up of readily interchangeable modular elements. It can be configured to meet the needs of different people and different organisations, from startup to Fortune 500 company.

Enhancing Byne System's[™] adaptability is its space-making toolbar. The adaptable toolbar works across the Imagine, Optimis, Layout and Arras[®] desktops and understructures, giving you added flexibility as your organisation grows and changes. Serving as a mount for screens, plus a hold-all for smartphones and accessories, the raised toolbar sits above the desktop, creating a clean, uncluttered work surface.



Byne's raised toolbar frees up desk space, while placing accessories within easy reach

Express Your Brand

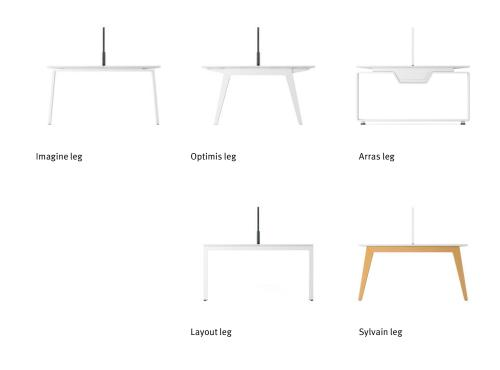
Byne System[™] is designed for customisation, making it the perfect tool for small, medium, and large offices. With Byne System[™], there are infinite ways to express your brand, your style and your way. Start with our robust base framework and build your product from there, choosing from a variety of leg choices, worktop options, toolbar functions, accessories, and more.

Leg It

Byne System[™] is founded on a robust base, created with universal beams supporting the undercarriage. Build from here by selecting one of five different leg options.

There's the easy versatility of Imagine; the origami-inspired minimalism of Optimis; the adaptable understructure of Arras[®]; the organisation and scalability of Layout; or the timeless elegance of our new timber leg option, Sylvain. Byne System[™] also offers the option for recessed middle legs. This allows for cleaner sightlines and plenty of legroom – perfect for collaborative settings and hot desking arrangements.







Get it Fast

With market conditions shifting constantly, we understand that businesses have to adapt at lightning speed. That's why we designed Byne System[™] to support change as it happens. Modular by nature and amalgamating existing systems, Byne simplifies the ordering and specifying process. Plus it's easy to assemble and quick to install.

Screen Time

Byne System[™] can also be integrated with a range of screen options, giving you even more choice. Screen types include desk-up screens, suspended screens, lateral screens, toolbar mounted screens and modesty screens, all available in fabric, glass or acrylic. You can also opt for framed or frameless screens, and for pinnable or tackable surfaces.





Frameless desk-up screen

Toolbar screen





Framed suspended screen

Lateral screen







Power channels are recessed into the desktop surface for a clean look and easy access



Power to the User

With Byne System[™], access to power goes back into the user's hands, thanks to thoughtfully positioned power channels that can be specified to suit your needs. Recessed pockets are seamlessly integrated into each workstation surface for an uncluttered look. Inside the pockets, there's plenty of space for cables, setting the scene for future tech needs. Byne System[™] also allows for regional variation in power outlets.







Single-sided cable holder

Single 3-way flipper



in fabric



Glass toolbar screen

Lateral screen in glass



Framed suspended screen in fabric finish






Deep back-to-back cable tray

Shallow back-to-back cable tray







Deep back-to-back cable holder

Single-sided cable holder







Arras leg cover



Universal middle leg



Single 3-way flipper




Double flipper



Double flipper with toolbar tray




Worktop with straight edges



Left- and right-hand double flipper with middle tray



Worktop with round edges



Double flipper with pole tray



Worktop with chamfered edges



Planter box



Secondary shelf



Binder box



Desk organiser

Statement of Line

Worktop Options									
1200,1400,1500,1600,1500 Single sided / back-to-back worktop Straight / chamfered edge with avenue Non-radius L	rcut-out ft-handed radius	Right-handed radius	Dual radius	[600,700,800]	1200,1400,1500,1600,180 Single-sided / back-to-bac Flipper and access cut-out Non-radius	kworktop	Right-handed radius	Dual radius	660,700,800
1200,1400,1500,1600,1800 Single sided / back-to-back worktop				[000%002/009]	1200,1400,1500,1600,180	10			600,700,800
Straight / chamfered with access cut-o	ut ft-handed radius	Right-handed radius	Dual radius		Non-radius	Left-handed radius	Right-handed radius	Dual radius	
Leg Options	600/700/ 800 Imagine axis leg	600/700/ 800 	1200/1400/1600	600/700/ 800 	600/700/ 800 Imagine axis leg				
1200/1400/1600 Optimis leg back-to-back	single (left)	single (right)	back-to-back w. facia	single (left) w. facia	single (right) w. facia				
1200/1400/1600 Layout leg back-to-back	600/700/ 800 Layout leg single side (left)	600/700/ 800 Layout leg single side (right)							
1200/1400/1600	600/700/800	600/700/800							









600/700/800 |







Arras leg single (left)

600/700/800

Sylvain leg single (left)

Universal beams

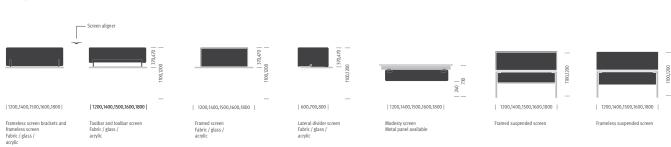
Arras leg single (right)

600/700/800

Sylvain leg single (right)

| 1200,1400,1500,1600,1800 |

Screen Options



Cable Tray/Holder Options

Deep cable tray	n n Shallow cable tray	Deep cable holder	Deep cable holder			
Back-to-back desk	Back-to-back desk	Back-to-back desk	Single-sided desk	umbilacte Single-sided & back-to-back desk		
Flipper Options						
500	1200 / 1	500 	1200/1400	1 1200/1400	1200/1400	1200/1400
Single 3-way flipper	Double flipper		Double flipper with toolbar tray	Double flipper with pole tray	Double flipper with tray	Left- and right-hand double flipper with middle tray
Accessories Options						
380 200	300/ 500	350	600 120	600/400 600/400		
Organiser	Binder box	200	Planter box	Secondary shelf		
1200/1400 [45]	Secondary toolbar	1000	400 400 5 ccondary tray	400 400 		
Name Tag Options						
400 Whiteboard Frameless screen	Whiteboard Framed screen	500 500 50 <u>k</u>	300] Mame tag Frameless screen	Name tag Framed screen		